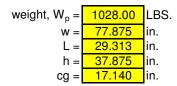
Project: LIVERMORE, CA 94550 page: 1 of 2

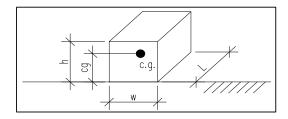
Date: 5/18/2011 Engineer: XXX

# **DOMINATOR 1950 BOILER SEISMIC ANCHORAGE (ASCE 7-05)**

## **Slab on Grade Applications Only**

#### **Equipment Parameters:**





#### Seismic Parameters:



$$\begin{array}{c} R_p = & \textbf{2.500} \\ F_a = & \textbf{1.000} \end{array} \text{ (Default value for Anchorage per ASCE 7-05 Table 13.6-1)} \\ S_{MS} = F_a {}^*S_s = & \textbf{1.798} \\ S_{DS} = 2/3 {}^*S_{MS} = & \textbf{1.199} \end{array} \text{ (ASCE 7-05 Eqn. 11.4-1)} \\ \text{(ASCE 7-05 Eqn. 11.4-3)} \\ \end{array}$$

Seismic Design Category = **D** 

## Seismic Force:

$$\begin{split} F_p &= (0.4^* a_p ^* S_{DS} ^* W_p) / (R_p / I_p) = & \textbf{197.2} \\ \text{Upper Limit: } F_{pMAX} &= 1.6^* S_{DS} ^* I_p ^* W_p = & \textbf{1971.6} \\ \text{Lower Bound: } F_{pMIN} &= 0.3^* S_{DS} ^* I_p ^* W_p = & \textbf{369.7} \\ \end{split} \text{LBS. (ASCE 7-05 Eqn. 13.3-1)} \\ F_{p, DESIGN} &= & \textbf{369.7} \\ \end{split} \text{LBS. (ASCE 7-05 Eqn. 13.3-2)} \\ \text{LBS. (ASCE 7-05 Eqn. 13.3-3)} \\ \end{split}$$

Project: LIVERMORE, CA 94550

Date: 5/18/2011 Engineer: XXX

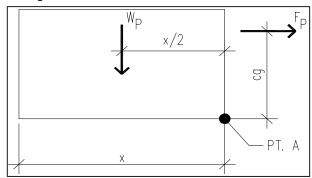
# **DOMINATOR 1950 BOILER SEISMIC ANCHORAGE (ASCE 7-05)**

## **Design Anchorage Force:**

Horizontal Shear Force Per Anchor:

$$R_H = F_p/4 =$$
 **92.4** LBS.

# Overturning Resistance About Point A:



$$x = 29.31$$
 in.  $x = lesser of L or W$ 

2 of 2

page:

$$M_{OT} = F_p^* cg =$$
 **528.0** LBS.-FT.

$$M_{RES} = W_p^* x/2 =$$
 1255.6 LBS.-FT. OK, No Uplift

Vertical Acceleration: assume  $\rho = 1.0$ 

$$Ev = \rho^* Fp + 0.2^* S_{DS}^* W =$$
 338.9 LBS. (ASCE Section 13.3.1)

$$R_{VNETUP} = (M_{OT}/(2*x))-(W_p/4)+(Ev/4) =$$
 LBS. No Uplfit

## Force Summary Per Corner:

#### Component Anchorage:

$$R_{HNET} =$$
 **92.4** LBS.  $R_{VNETUP} =$  **0.0** LBS.

#### Anchors Embedded in Concrete or CMU:

$$1.3^*R_p^*R_{HNET} =$$
 300.4 LBS.  $1.3^*R_p^*R_{VNETUP} =$  0.0 LBS.